

Turks and Caicos Islands Community College

iSIMS - Online Application Tutorial

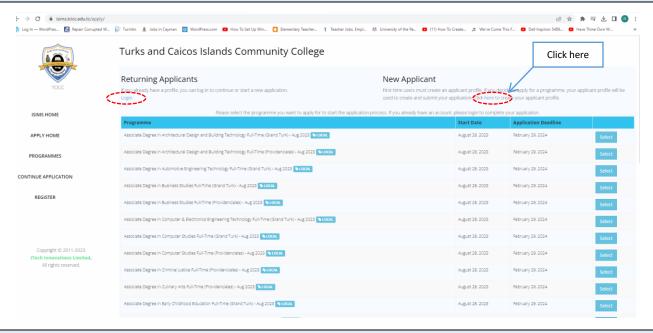
Ver 1.1, June 2023

Step 1: Go to the college website - https://tcicc.edu.tc/

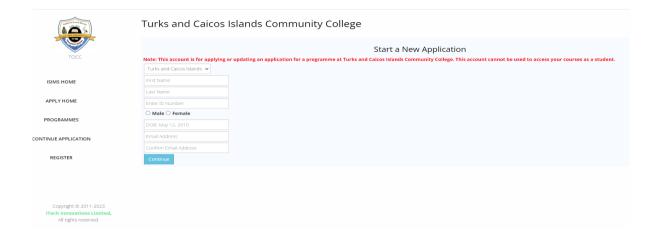
Step 2: Click on "Start your application"

Step 3: Create an Account – for New Applicant

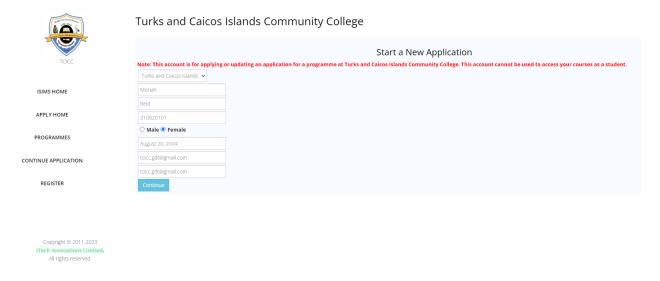
Instruction: For new applicants click on "here" circled in the picture below. The "Returning Applicants" on the left-hand side is used to login for those persons who have startd an application and have not submitted it yet. This online application allows you to start your application and return to it if you have not completed all sections.



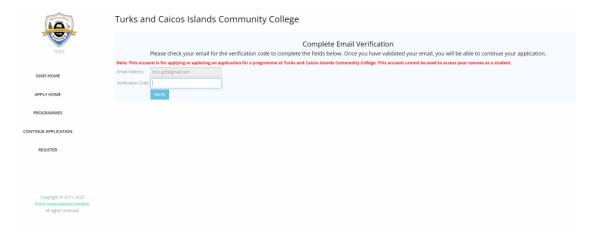
Instruction: Fill out the form below with the required information. Where it says "Enter ID Number", please use any national ID number preferably your **passport number** or any of the following: birth certificate number, driver's license, NHIB, NIS, etc. Please note your ID number used in the event that you are required to enter it at another time. The number must be nine (9) digits. Where the number is less use zeros to the left to complete it. Use zeros also to replace letters also. For examble the Drivers License 112345 use 00012345.



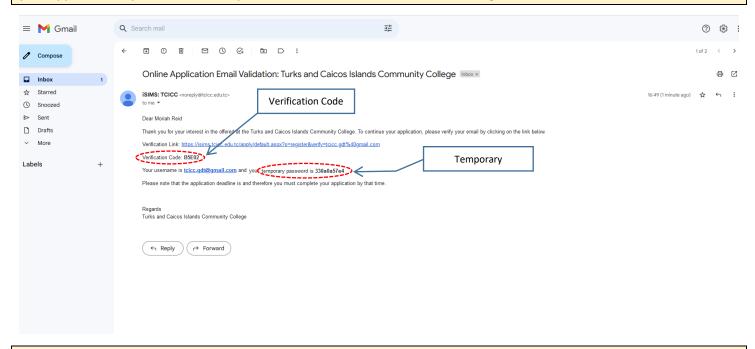
Below is an example for you as a guide.



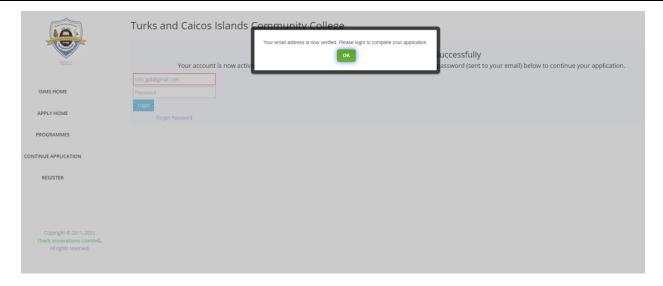
Instruction: Please ensure that you enter a valid email address. You will receive an email with a validation code, copy the code and paste it in the box below.



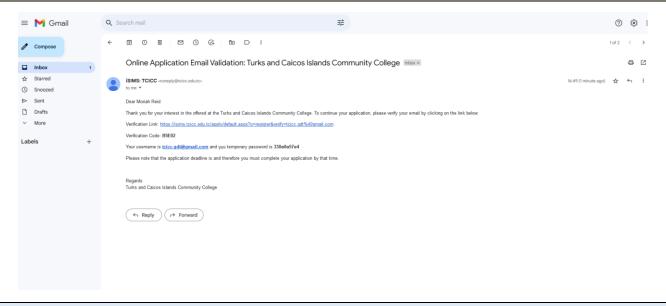
Here is an example of the email. Please notice that it has the validation code as well as the user name and temporary password for you to start your application. You can also use your email address and the temporary password to return to your application if you have not completed all sections and click Submit in one go.



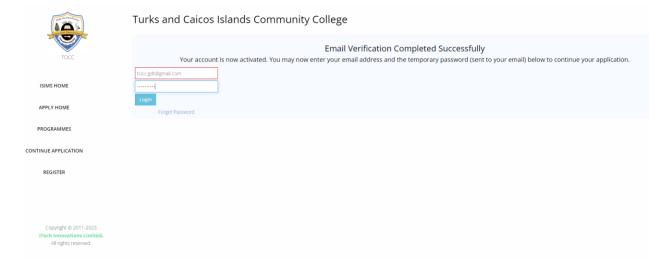
The message below will be displayed that your email address is now verified. You can now use the username and password in the email to sign in and start your application. Please note that you cannot create another account with the email address.



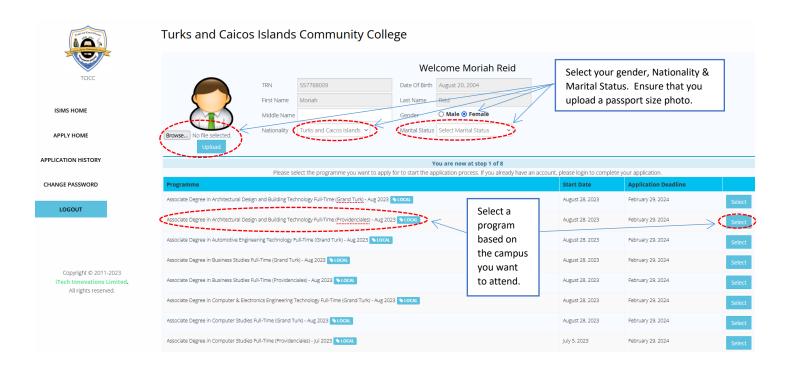
Here is an example of the email with the Verification Code as well as the username and password.



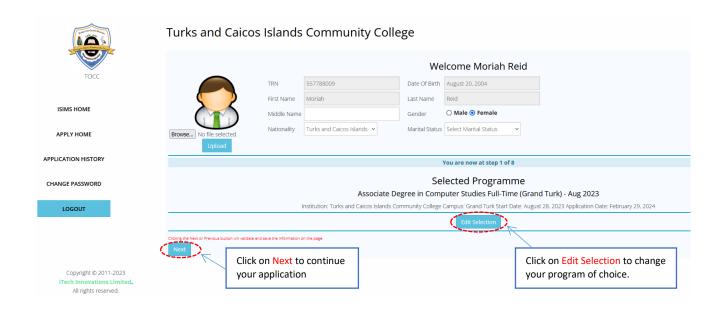
INSTRUCTION: Login in to start your application using the login credentials in your email.



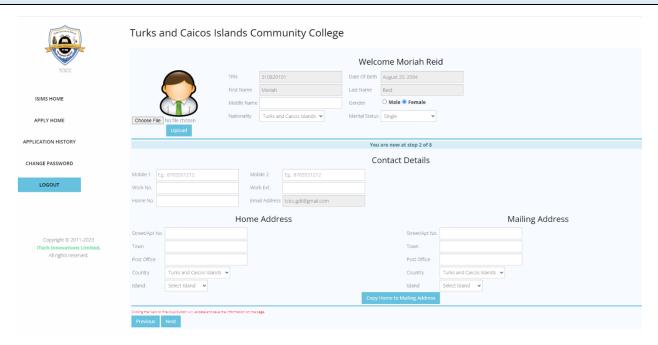
INSTRUCTION: Once your sign in you will see a screen like the one below. Update your information and then select the Program you are applying for. Please note that programs are offered by the campus, so select a program based on the campus you want to attend. The campus is in enclosed in brackets at the end of each program name.



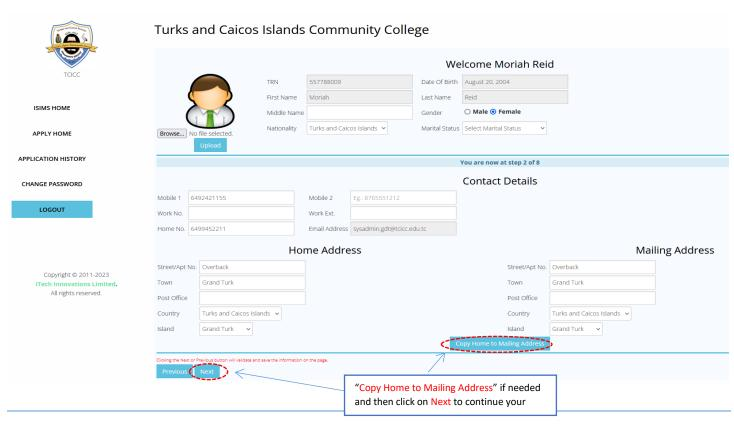
INSTRUCTION: After you have selected the program of your choice, click on Next. You can also Edit Selection before you click on Next.



INSTRUCTION: Fill out your contact information in the form below. If your mailing address is different from your home address, please complete that as well. Otherwise, you can click on "Copy Home to Mailing Address". When you are finished click on Next.



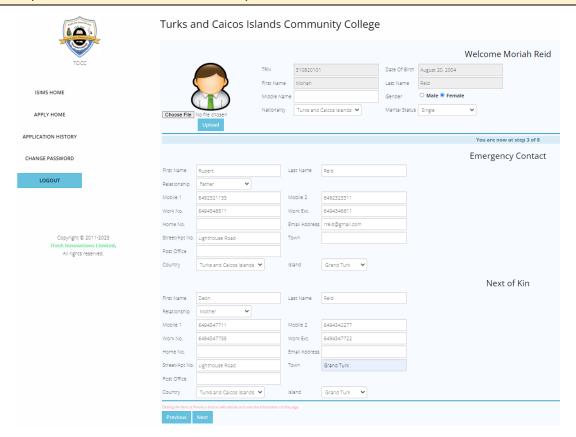
Below is an example of how the above section is completed.



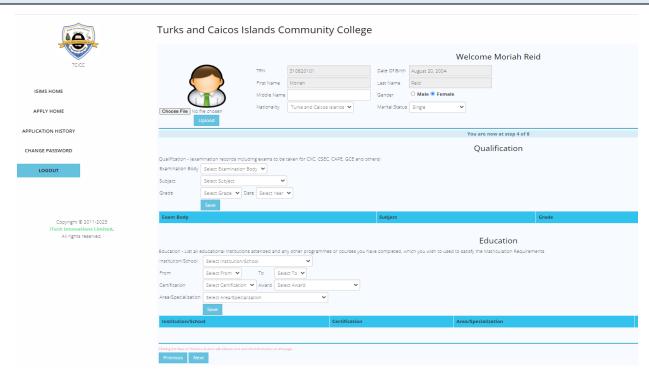
INSTRUCTION: Fill out your "Emergency Contact" and "Next of Kin", information in the form below. Make sure that the information provided here is accurate in the event we will need this information. It is always good to have at least two persons on file, thus avoid using the same person for both areas. When you are finished click on Next.

Comment Comments	Turks and Caicos Islands Community College							
								Welcome Moriah Reid
TCICC			TRN	310820101		Date Of Birth	August 20, 2004	
			First Name	Moriah		Last Name	Reid	
ISIMS HOME	(Middle Nam	ne		Gender	O Male Femal	le
	0, 5		Nationality	Turks and	Caicos Islands 🗸	Marital Status	Single	•
APPLY HOME	Choose File	No file chosen Upload						
APPLICATION HISTORY								You are now at step 3 of 8
								•
CHANGE PASSWORD								Emergency Contact
LOGOUT	First Name			Last Name				
200001	Relationship	Select Relationship 🗸						
	Mobile 1	Eg.: 8765551212		Mobile 2	Eg.: 8765551212			
	Work No.			Work Ext.				
	Home No.			Email Address				
Copyright © 2011-2023 iTech Innovations Limited.	Street/Apt No.			Town				
All rights reserved.	Post Office							
	Country	Turks and Caicos Islands 🐧	~	Island	Select Island 🗸			
								Next of Kin
	First Name			Last Name				
	Relationship	Select Relationship 🗸						
	Mobile 1	Eg.: 8765551212		Mobile 2	Eg.: 8765551212			
	Work No.			Work Ext.				
	Home No.			Email Address				
	Street/Apt No.			Town				
	Post Office							
	Country	Turks and Caicos Islands 🐧	~	Island	Select Island 🔻			
	Clicking the Next or Previous	Previous button will validate and save the Next	information on th	ne page.				

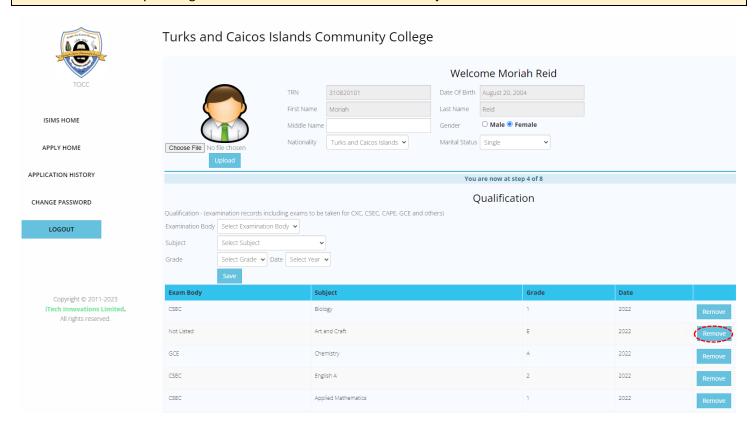
Below is an example of how the above section is completed.



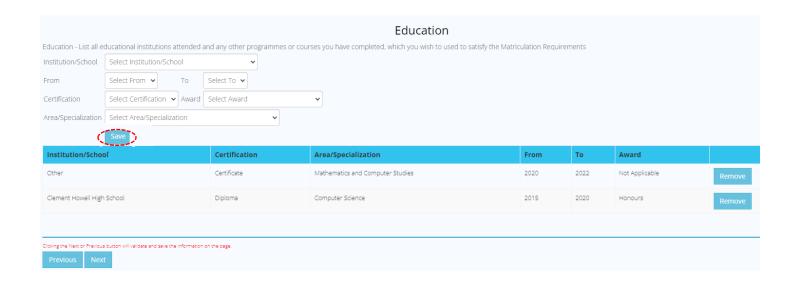
INSTRUCTION: Fill out your qualification by selecting the appropriate dropdown list box for each subject and then click on "Save". Repeat the steps for all subjects. You can also remove a subject if you made an error.



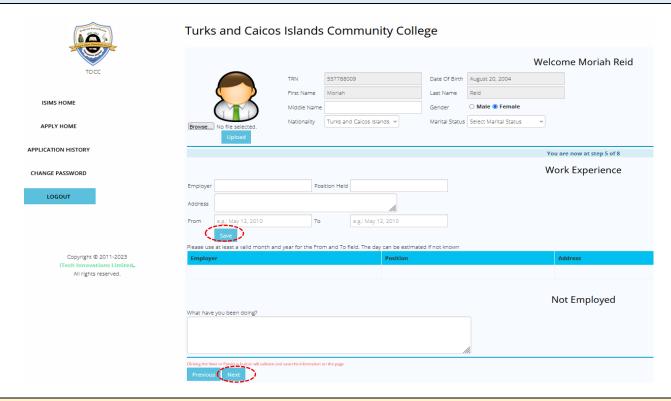
Below is an example of how to add your qualifications. If your examination body is not listed just select "Not Listed" and add your subject. In the "Other" section you will have a chance to enter that information. You can remove a subject that was added in error by clicking on the "Remove" button beside the subject.



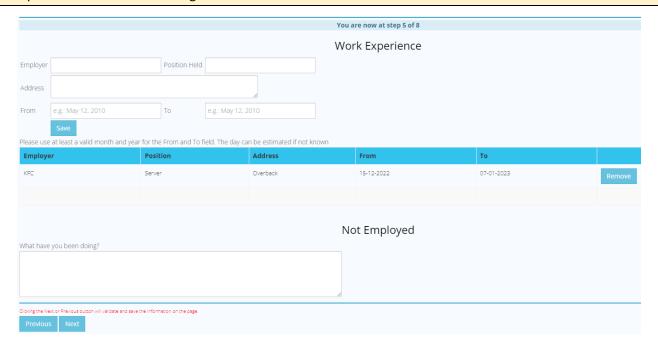
INSTRUCTION: Complete each educational item by selecting the desired dropdown list box and clicking "Save". See the example below, and then click Next to move on. Additionally, you can click on "Remove" if an entry was made in error.



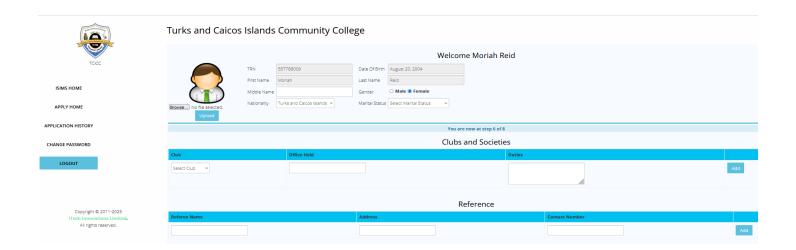
INSTRUCTION: Complete the "Work Experience" section and click "Save" or state what you were doing if not employed. Click "Next" to move on.



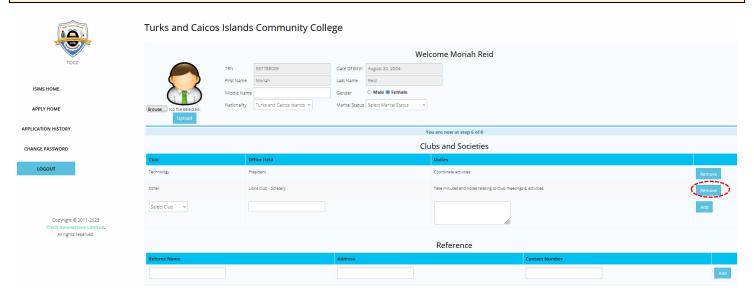
The example below can be used as a guide.



INSTRUCTION: Complete the "Clubs and Societies" Section and then add at least two References. You can also select "Other" if your club is not listed. You can also choose to include the cub name in the position section as in the example below. As usual, the "Remove" button is available beside each entry in the event that an error was made.



In the example below, a club was selected from the list. Notice also that two clubs were entered, and "Other" was selected, as that club was not on the list. Additionally, you can select "Not Applicable" if you have not joined a club. The remove button can be used to remove information that was entered incorrectly.

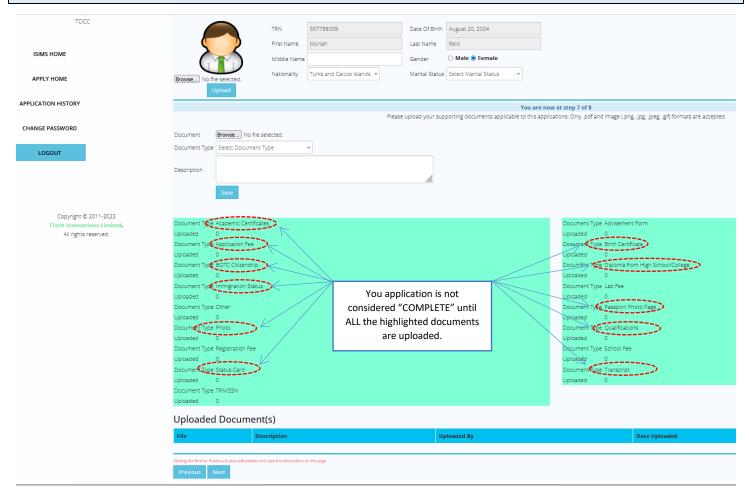


INSTRUCTION: The "Other" section captures several pieces of information that we need to know about you that were not captured in the previous sections. Please read carefully and select the appropriate response. Some areas have options to select one from while others have text boxes for you to write.

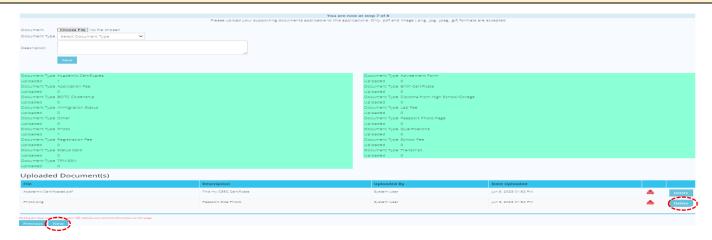
	Other
Mode of Study	
○ Full-Time ○ Part-Time	
Student Application Category	
$\bigcirc \ International \ \bigcirc \ Mature \ \bigcirc \ New \ \bigcirc \ Returning \ \bigcirc \ Transfer$	
If Returning student, Student ID Number?	
Semester	
○ Fall ○ Spring ○ Summer	
C van C Spring C Sammer	
School Year	
○ 2023/2024 ○ 2024/2025 ○ 2025/2026	
Campus	
○ Grand Turk ○ Providenciales ○ Online	
Academic Programme of Study 2nd Choice if 1st is not available.	
Nationality	

Place of Birth	
Passport Expiration Date (dd/mm/yyyy)	
Tasaport Expiration Date (duffiningsys)	
Turks & Caicos Islands Immigration Status	
	mit Holder O Permanent Resident O Resident Permit Holder O Student Visa O Work Permit Holder O
No legal residency status within the TCI \odot Turks & Caicos Islander	
Are you an exceptional learner/individual?	
○ Yes ○ No	
If yes, please provide a brief description	
Do you have any learning challenges?	
○ Yes ○ No	
If yes, please provide a brief description	
Are there any chronic medical issues that the TCI Community College should be aware of?	
©	
Last Institution Attended	Exam Body
	Vere
City/Country	Year
Burney 5 Kind Ave	Grade Achieved
Program/Subject Area	
	Self Statement: In no more than 300 words, describe briefly, the experiences and influence
Year	,,,,,,,,,,,,,,,,,,,,,,,,,,,,,,,,,,,,,,,
©	
	Clicking the Next or Previous button will validate and save the information on the page.
	Previous Next
Credentials Achieved	
Other Examinations Taken not listed above	
California	
Subject	

INSTRUCTION: Please upload all the required documents, which are circled in red below in the picture. Select "Document Type" from the dropdown list and then click on "Browse" to locate the appropriate file to attach. You can also add a brief description of the document if desired. Click on the "Save" button to add each document. Repeat the steps until you have uploaded all the required files. You will need to upload the receipt for the payment of the application fee as well; otherwise, the application will not be processed. Banking information: First Caribbean Bank International payable to the Turks and Caicos Islands Community College. Account Number: 1596776

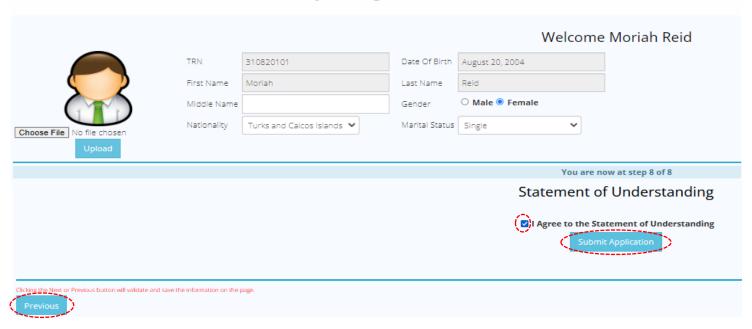


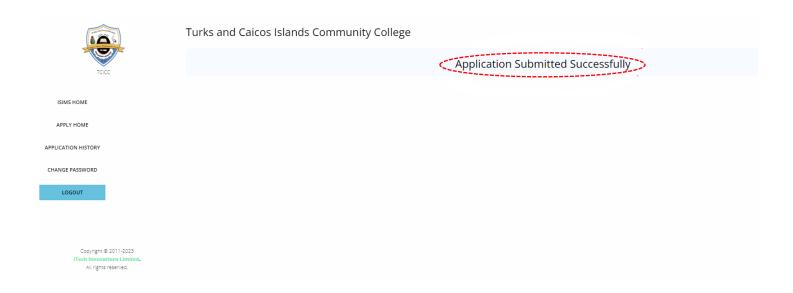
INSTRUCTION: See the example below. If you uploaded a document by error, you can click on the "Delete" Button beside the document. Click on Next to move on.



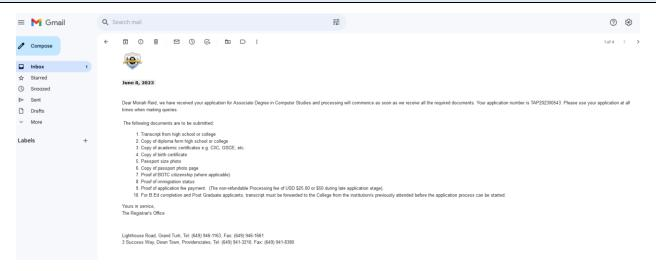
INSTRUCTION: To review your application click on the "Previous" Button. When you are finished reviewing your application then click on the check box beside "I Agree to the Statement of Understanding" and then click on "Submit Application." Once you have done so then you will see another dialog box indicating "Application Submitted Successfully".

Turks and Caicos Islands Community College





INSTRUCTION: You have now summited your application. Your application will now be processed by TCICC, during which it will change status several times. During these processing stages, you will receive feedback via email on the status of your application. Thus, it is salient to keep checking your email for notification. Below is an example of the email you will receive when the application is submitted. If you have not seen this email immediately after submitting your application then check your "Junk" or "Spam" email folder.





The End!

Thanks for applying to the Turks and Caicos Islands.